

Primary Data Packages 2024







DAISI Education Primary Data Packages

Forensic Analysis – Personalised for your School – Direct to your inbox

This guide gives you information about all the different products included If you have any further questions – please do contact us.

| Which Package do you need? | <u>3</u> |
|--|----------|
| Data Packs | <u>4</u> |
| QLA Results – KS2 SATs | <u>5</u> |
| Analyse School Performance (ASaP Reports) | <u>6</u> |
| Year 6 Maths Baseline, IDACI Statement | <u>7</u> |
| Also available: Mock Question Level Analysis | <u>8</u> |
| DAISI Education: Who are we? | 9 |

How do the DAISI Data Packages work?

In order to create your detailed analysis, we will need you to send it your data.

This can be downloaded it from ASP for QLA Results and the ASaP reports. For all other analyses, it will need to be inputted in our spreadsheet and must include UPNs.

We will look up your pupils using their UPNs in Key to Success to download their characteristics (FSM, EAL) and KS1 Prior Attainment to create a full and detailed analysis

The information provided to the DAISI Service of Nottingham City Council for use in creating your reports will not be used for any other purpose unless otherwise agreed.

Once data is received, we will be able to create a full analysis within days.

Our analysis comes as PDF reports – you will not be given a login to a system.

All analysis will be sent back direct to the email given with a secure password.



DAISI Education Primary Data Packages

Forensic Analysis – Personalised for your School – Direct to your inbox

What does each Package contain?

Primary Data Package

Forensic Data Packs

EYFSP, Phonics, KS1, KS2 Results, KS2 Scaled Score

KS2 SATs Question Level Analysis

Full Analysis of your ASP Summary (ASaP)

Y6 Maths Baseline to help guide teaching

Personalised IDACI Statement based on Jan 24 Census



£1.99 per pupil

Junior Data Package

Forensic Data Packs

KS2 Results, KS2 Scaled Score

KS2 SATs Question Level Analysis

Full Analysis of your ASP Summary (ASaP)

Personalised IDACI Statement based on Jan 24 Census



£1.40 per pupil

Infant Data Package

Forensic Data Packs

EYFSP, Phonics, Key Stage 1

Full Analysis of your ASP Summary (ASaP)

Personalised IDACI Statement based on Jan 24 Census



£1.00 per pupil

In the next few pages, we hope to explain what each part contains and how it will help your school. This includes demonstration pages.

Primary Data Packages 2024



Forensic Data Packs

Early Years, Phonics, Key Stage 1, Key Stage 2, Key Stage 2 Heads Up

Our Key Stage Data Packs offer a forensic look at your key indicators in a clear and easy to read way. Used by schools and trusts alike, they are praised for their level of detail whilst remaining "accessible to all".

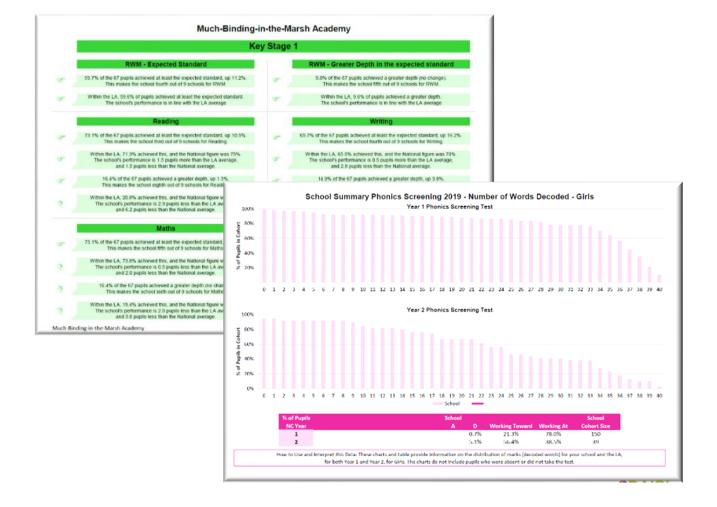
Our Data Packs cover...

- Attainment
- Absence
- Average point score
- Progress
- Scaled scores
- Subject combinations
- Pupil characteristics
- Attainment trends over time
- Deprivation indices
- Cohort performance analyses
- Individual performance analyses
- Benchmarking against local and national averages...

"The data pack reports are excellent and were really helpful. The detail and narrative was exactly what we need and we will certainly be using DAISI again. The service has been excellent and the speed they were put together was fantastic so thank you I am really grateful."

Chief Executive Officer, DRB Ignite Multi Academy Trust

They can also be re-created using "schools own data" removing identified pupils or including regrades (a very popular service with our own Nottingham schools).



Primary Data Packages 2024



QLA Results

Stress free analysis of your KS2 SATs Results

- No data inputting for schools!
- See areas that are secure and gaps to focus on.
- Full Insight by Topic, Cohort and more
- Individual Pupil Profiles for every Pupil
- Forensic analysis to focus teaching and inform curriculum planning for the future.



Three powerful question level analysis subject reports for Maths, Reading and Grammar Punctuation and Spelling Plus a 26-page summary report.

Each Subject report shows:

- overall test performance
- outcomes by groups including gender, disadvantaged, SEN, EAL and prior attainment)
- question summary results
- question types results
- question performance by groups
- question performance per pupil and more....

| DAISI GLA RSZ | Question Level Analys | | | Overall (S | " | |
|--|--------------------------------------|------------------------|--------------------|------------|----------|-------------|
| | Question Summary - All Pag | ers by Questi | on Type | | | |
| - | GPS | | | | | |
| | All Papers Question Types | Max Marks Available | Scores Achieved | School | National | National Gr |
| | Grammatical terms / word classes | 527 | 360 | 68.4% | 65.3% | 123 |
| Your pupils overall did best in Functions of sentences (89.7%). | Punctuation | 585 | 452 | 77.3% | 75.0% | 2004 |
| | Spelling | 780 | 465 | 19.6% | 64.6% | E38.5% |
| | Verb forms, tanses and consistency | 294 | 174 | 74.4% | 70.4% | 485 |
| Your pupils overall did least well in Spelling | Combining words, phrases and clauses | 199 | 132 | 62.6% | 57.8% | 486 |
| | Functions of sentences | 117 | 106 | 89.7% | 88.1% | 18% |
| | Standard English and formality | 117 | 101 | 86.3N | 80.2N | <28.7 |
| (59.6%). | Vecabulary | 176 | 149 | 84.9% | 81.4% | 189 |
| | All Questions | 2730 | 1928 | 70.6% | 69.7% | 10% |
| 1 | Reading | | | | | |
| Your pupils overall did best in identify details (80.3%). | All Papers Question Types | Max Marks Available | Scores Achieved | School | National | National G |
| | Identify details | 507 | 407 | 60.3% | 79.7% | Okra |
| | Make and explain interences | 858 | 486 | 16.6% | 62.0% | T 15 |
| Your pupils overall did least well in Make and explain inferences (56.6%). | Meaning of words in context | 250 | 277 | 71.0% | 67.0% | 28% |
| | Make comparisons within the text | 78 | 52 | 72.1% | 79.5% | 45 |
| | Summarise main ideas | 117 | 87 | 74.4% | 70.9% | 185 |
| Your pupils overall met expectations (progress | | | | | | |
| score -0.17) | All Questions | 1950 | 1314 | £7.8% | 60.2N | .IN |
| | Mathematics | 3 | | | | |
| Your pupils overall did best in Number and place | All Papers Question Types | Max Marks | Scores | School | National | National G |
| value (88.4%). | | Available | Achieved | | | |
| varue (oll.4%). | Calculations | 1677 | 1392 | 11.0% | 77,4% | 1883 |
| | Fractions, decimals and percentages | 995 | 783 | 78.7% | 69.5% | 12% |
| | Measurement | 390 | 251 | 64.4% | 54.4% | 150% |
| Your pupils overall did least well in Geometry – position and direction (58.1%). | Number and place value | 295 | 259 | III.4% | 84.2% | 425 |
| | Ratio and proportion | 291 | 229 | 78.1% | 63.8% | 1686 |
| | Algebra | 215 | 141 | 65.5% | 63.2% | 2004 |
| Your pupils overall exceeded expectations | Geometry - position and direction | 59 | 34 | 58.1% | 70.2% | 2.04 |
| | Geometry - properties of shapes | 215 | 135 | 62.9% | 66.1% | 130.1% |
| | Statistics | 156 | 127 | EL4% | 76.2% | 100 |
| (progress score +2.08) | All Quartiens | 4290 | 3349 | 78.1% | 71.4% | 6.8% |

Detailed Analysis by...



We divide up the questions into bespoke Topics allowing you to look for possible learning gaps.



Is there a particular question type which is a problem to your pupils and needs more CPD focus?



We break your results down for each of your various cohorts to give you a clear overall picture of your results.



Our Individual Pupil Profiles enable you to look in depth at individual pupil's strengths and challenges

Primary Data Packages 2024



Analyse School Performance

Our ASaP reports provide a ready-made personalised analysis of your school's ASP School Performance Summary.

The ASaP Summary Report is packed with ASP charts plus our ready-made performance statements covering the basic characteristics of your school:

- Absence
- Early Years
- Phonics
- KS1
- KS2 Attainment and progress

It reports:

- By subject and pupil groups
- Percentage of pupils
- By Attaining each outcome
- Prior attainment
- Closing the gap

Your ASaP Cohort Report presents your data by cohort type.

We present a 3-page analysis for up to 42 different cohort types, including:


- Boy and Girls separately
- Free School meals
- Looked after children
- Disadvantaged
- English as an additional language
- SEN
- and each of your pupils' ethnicities.

This cohort analysis saves you valuable time and is not available in the ASP.

We provide two versions of your reports, one using your unvalidated data and then a second report using your validated data.

We can also create an alternative report based on your School's Own Data, as opposed to the data within ASP.






"Using the ASaP analysis with both staff and governors is so much more effective with the DAISI reports. The visual presentation makes it accessible to all, staff quickly assimilate the information they need to support their subject and school development plans. Whilst governors have the overview and detail they require to enable them to ask relevant, pertinent and searching questions with confidence and understanding."

Head Teacher, Athelstan Community Primary School



Year 6 Maths Baseline

- One Hour long Assessment
- All questions taken from previous SATs papers.
- Chosen to focus only on the Y3, Y4 and Y5 curriculum.
- No material due to be covered in Year 6
- Same topic ratio as the full SATs papers.
- Detailed Forensic Analysis for Teachers (incl. by topic and cohort)



Our Mathematics Baseline is designed for you to use at the start of Year 6 to help identify key gaps and prioritise actions for the future.

Time-Saving Assessment Paper and Mark Scheme

- Shorter Assessment perfect for one lesson.
- Arrives pre-prepared saving teacher time.
- Full Mark Scheme linked to original topics and questions.
- Each question cross-referenced; domain references/test framework, showing which subject area each question is assessing.

Detailed Forensic Analysis of the Results

- Forensic Topic Insight across all categories
- Cohort Analysis to enable you to see specific groups.
- Single page views with clear graphs, charts and tables.
- Clear Statements to explain throughout.
- Reports ready to share with Assessment Co-ordinators, Senior Leaders, Subject Leaders and Class Teachers.
- Overarching Multi Academy Trust Strategic Report also available on request.

IDACI Statements

Our **Personalised IDACI statements** give a clear profile of the factors affecting the pupils at your academy set against the wider context.



Primary Data Packages 2024



Mock Question Level Analysis

Our Mock SATs QLA are not included in your package but are available with 20% off the marked price – contact us to order for your school.

In each case, you do the tests in school and send us the results. We then transform the numbers into detailed analysis and insight that puts teachers in a position of knowledge and helps your pupils **Realise their Potential**.

QLA Mock SATs

Full Analysis of Mock SATs using past SATs papers

Using past papers, we bring you full insight into every cohort and topic – all broken down with graphs and statements to aid future intervention and focus classroom teaching.

Click here for more information



Forensic analysis to focus teaching and guide intervention.

Available with the 2016, 2017, 2018, 2019 and 2022 SATs papers.

QLA Concise

Full KS2 Curriculum Coverage in a One Hour Test

- All questions taken from previous SATs papers.
- Carefully designed and chosen to provide full KS2 curriculum coverage.
- Available in Mathematics and SPaG
- Paper arrives pre-prepared and ready to use
- Full Mark Scheme (linked to original questions)

Click here for more information

Shorter SATs based tests with full curriculum coverage Plus detailed analysis of results incl. by Cohort and Topic





Data, Analysis and Insight for School Improvement

We are a team of expert analysts passionate about turning data into meaningful insight so your pupils can realise their potential.

DAISI Education was founded in 2011 supplying bespoke analysis to schools in the City of Nottingham.

We have now grown nationally and more and more individual Schools, Academies, Trusts, Federations and Local Authorities now trust us with their data needs.

We firmly believe









We make analysis easy giving clear and insightful reports that help make the marginal gains to improve school results. We offer a full year-round service and every penny we create is put straight back into education.

As a traded service out of Nottingham City Council, we work with every school and academy within the city and support headteachers and school leaders nationally to understand and manage their data. Our reporting also serves Local Authority officers and Education Improvement Boards with the intelligence needed to inform strategic dialogue and direction.

In 2019, we were also recognised as a 'world class supplier' for our work with outstanding schools by the world schools network – further proof of that our attention to detail and focussed data analysis is continuing to make a difference across the country.

We believe that each school requires a personalised solution to their data needs and offer timely, unique and tailor-made reports World Class Supplied to

For more information - Visit our Website www.DAISI.education

Three Different Packages

Who are we?

Email Us

Website



Thank you for reading our Primary Package Brochure.

For further information, please contact us

Website: <u>www.DAISI.education</u>

Phone: 0115 8764020

Email: <u>mail@daisi.education</u>

Twitter: <u>@DAISI_education</u>

YouTube: Daisi YouTube Channel